






INSTALLATION MANUAL

LUMIRON™ LUMIROD 110C INTALLATION MANUAL | Version 2.0 | © 2024

TABLE OF CONTENTS



		CEILING SUPPORT INSTALLATION BLUEPRINT		
ABOUT LUMIROD 110C	CEILING SUPPORT LUICS OPTION			
PRODUCT APPLICATIONS				
BENEFITS & FEATURES		SECTION 3		
LUMIROD 110C LED CLOSET ROD		ELECTRICAL WIRING		
PRODUCT SPECIFICATIONS		WIRING INSTALLATION DIAGRAM		
		WIREWORK FOR SINGLE LUMIROND 110C ROD		
PRODUCT CODES	6	WIREWORK FOR MULTIPLE LUMIROND 110C ROD		
ORDER CODES				
		DIMMER ASSEMBLY		
PRODUCT ISOMETRIC VIEW	7	ON/OFF ONLY OPTION FOR NON-DIMMABLE		
		WIRED OPTION FOR DIMMABLE		
PRODUCT SIDE A RENDERING				
ENDING CAP A		DIMMER ASSEMBLY		
BRACKET A		WIRELESS OPTION FOR DIMMABLE		
PRODUCT SIDE B RENDERING	9	MAGNET CONNECTOR ASSEMBLY		
ENDING CAP B				
BRACKET B		MOTION SENSOR TRX ASSEMBLY		
OPTIONAL ACCESSORIES		• SECTION 4		
MAGNET SWITCH		COMPLETE INSTALLATION SAMPLES		
MOTION SENSOR TRX				
		FINAL RESULTS VIEW		
OPTIONAL ACCESSORIES	11	SAMPLE 1		
CEILING SUPPORT LUICS		SAMPLE 2		
	10			
BLUEPRINTS LUMIROD 110C				
LUMIROD 110C INSTALLATION BLUEPRINT	17			
WALL WIRING OPTION	15			
• • • • • • • • • • • • • • • • • • • •				
LUMIROD 110C INSTALLATION BLUEPRINT	14			
OUTSIDE/CEILING WIRING OPTION				





SECTION 1

ABOUT LUMIROD 110C

To avoid damage to the LUMIROD RODS and electric parts, follow the instructions on this manual as described.

REMINDER

Please note that regardless of number of RODS used, or type of installation for a specific project, all options in this manual need to follow correct installation instructions

Should you have any inquiries or require further assistance, please do not hesitate to reach out to us at 305-652-2599 or send your questions via email to **sales@lumiron.com.**

PRODUCT APPLICATIONS





- 🔮 Made in USA.
- Seasy installation and low maintenance.
- OYU, Do it yourself easy option.
- Custom lengths and unique color sequencing.
- Indoor and outdoor.
- Dimmable, DMX, Wi-Fi, RF Wireless, Smart Phone App, soon with Amazon Alexa integration.

Low power consumption (



The LUMIROD is an LED linear closet rod that has an integrated LED lighting system inside the extrusion. It is designed for closets and storage spaces to illuminate clothing hanging below it, or other items directly from the aluminum extrusion.

The LUMIROD is strong enough to support up to 50lbs per foot. It comes in low voltage of 24 VDC.







LUMIROD 110C LED CLOSET ROD

Great looking and innovative fixture, is easy to install and can be customized to a maximum length of 8 feet. With a power consumption of only 6watts per foot, it is a safe, cool, and a low voltage (3-6V) fancy product.

It can be dimmed and/or controlled with an automatic on/off system; it can turn on when the door opens/close or with a motion detector system.

The **LUMIROD 110C LED CLOSET ROD** will soon have the option for Amazon Alexa integration.

PRODUCT APPLICATIONS



LENGTHS	6" – 96" (Custom Lengths Available)			
DIAMETER	1.10" (27.94 mm)			
COLOR TEMP	Warm White, Neutral White, Cool White, Red, Amber, Green, Blue, RGB, RGBW			
WATTAGE / FOOT	3 or 4.5 Watts			
LUMENS / FOOT	T2: 259/foot or T4: 447/foot			
INPUT VOLTAGE	24 VDC			
VIEW ANGLE	120 Degrees			
LED TYPE	T4 (2835)			
IP RATING	Indoor Standard IP20 – Outdoor IP67 EPX Series			
CRI	90			
LENS	Diffused Lens Standard			
HOUSING	Anodized Clear Aluminum Extrusion (Custom Colors Available)			
MOUNTING	Newly updated Closet Rod Mounting Brackets			
LEADS	2 Foot 18g 2 Cond (Custom Wire Lengths Available)			

PRODUCT CODES

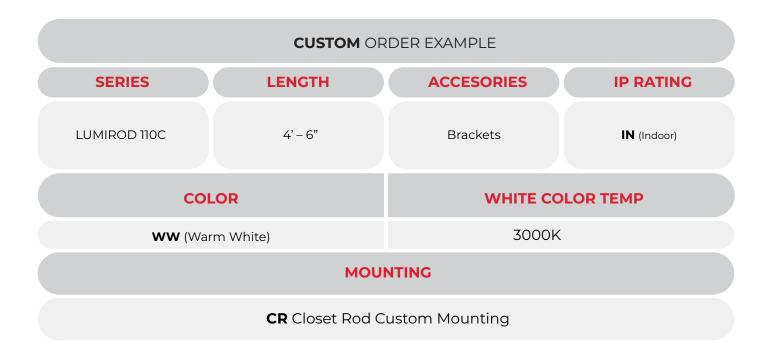


ORDER CODES

SERIES	LENGTH	ACCESORIES	LENS	LENS TYPE	IP RATING
LUMIROD 110C	6" – 96"	Motion sensor TRX Magnet connector Brackets	DF (Diffused)	CV (Curved)	IN (Indoor) EPX (Outdoor)
COLOR		WHITE COLOR TEMP			
CW (Cool White)		6000K			
NW (Neutral White)		4000K			
WW (Warm White)		3000K, 2700K			
RGB (Red, Green, Blue)					
RGBW (Red, Green, Blue, White)		6000K, 4000K, 3000K (white only)			
CCT (Changing White)		6000K, 3000K			

MOUNTING

CR Closet Rod Custom Mounting

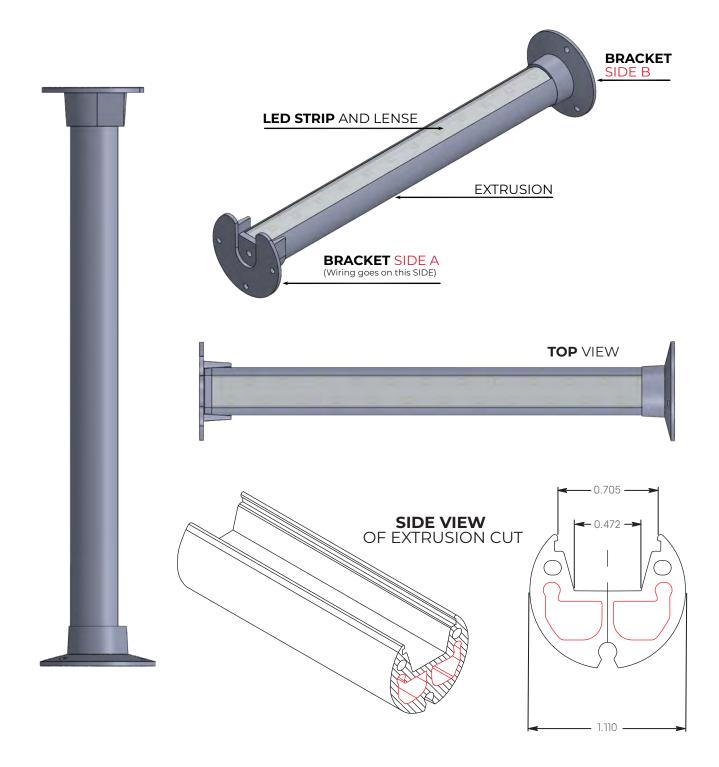


PRODUCT ISOMETRIC VIEW



IMPORTANT NOTE:

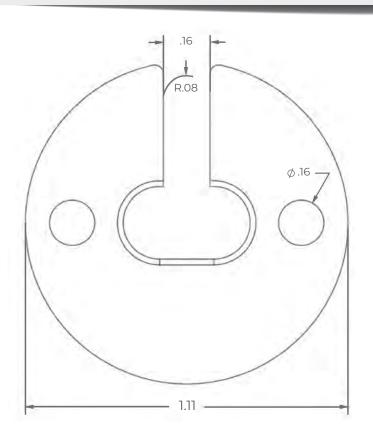
Specifications and characteristics shown can change at any time due to the constant improvements to LED lightning options and technology. Pictures and blueprints on this manual are only examples, dimensions and type will vary according to each custom project.





ENDING CAP & BRACKET

SIDE A RENDERING





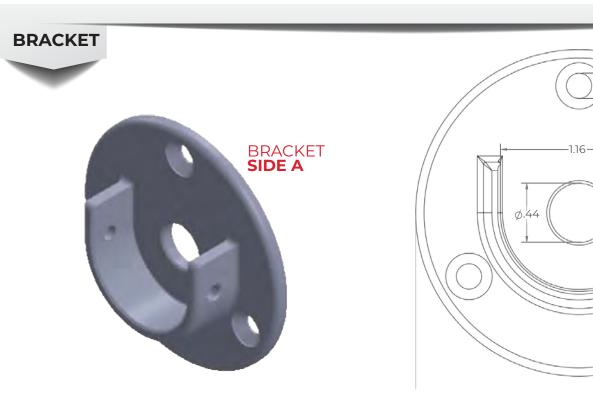
MORTANT NOTE:

Make sure the wiring from **EXCRUSION** is going through **SIDE A** of **ENDING CAP** and **BRACKET**, regarddless on option of installation.

After securing the **ENDING CAP** to extrusion with the screws provided for installation, make sure the wired part goes with **SIDE A** of **BRACKET.**

Follow instructions on SECTION 3 for correct electrical installation.

Ø.19



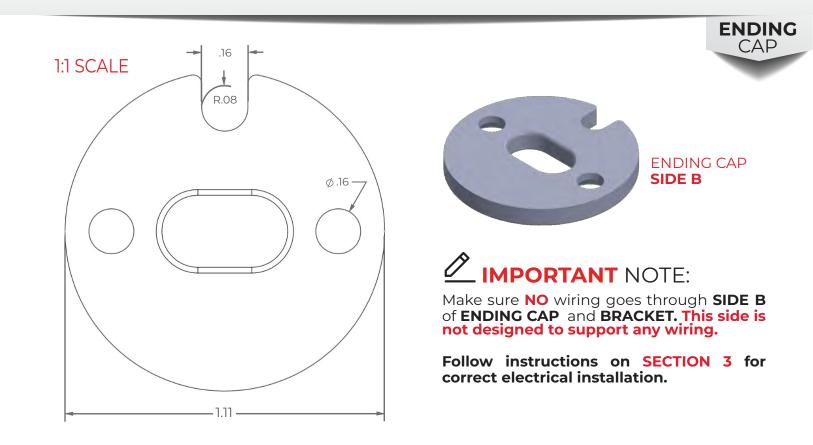
1:1 SCALE

Ø.34



ENDING CAP & BRACKET

SIDE B RENDERING





LUMIRON™ LUMIROD 110C INTALLATION MANUAL | Version 2.0 | © 2024

OPTIONAL ACCESSORIES

MAGNET SWITCH ACC300-CNT-1001MGT

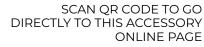
The ACC300-CNT-1001MGT it is a switch on/off Magnet Connector for closet door

MOTION SENSOR TRX

MOTION-SENSOR-TRX

The **MOTION SENSOR TRX** is a great product to improve the lighting experience for your future Cove and Architectural project. The product contains a built in motion sensor capability, which automatically activates once sensor detects motion.

SCAN QR CODE TO GO ONLINE PAGE





SCAN QR CODE TO GO

ONLINE PAGE

DIRECTLY TO THIS ACCESSORY









OPTIONAL ACCESSORIES







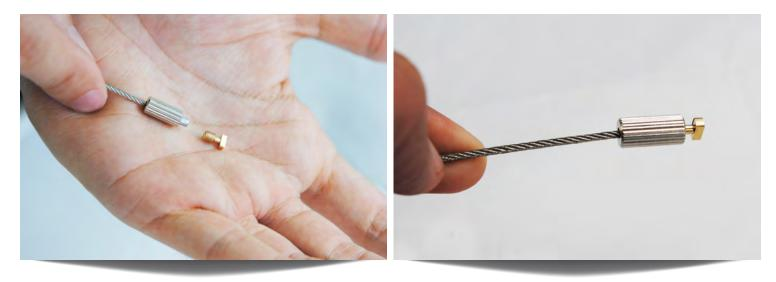
EXTRA SUPPORT OPTION FOR HEAVY DUTY SETUPS

IMPORTANT NOTE

The **CEILING CABLE** is only necessary and designed for extra support when the weight the **LUMIROD 110C** will support is **more that 50 lbs**, and/or the setup for installation requaried a **longer ROD than 6' (feet).**

Refer to **page 15** for Blueprint of installation.







SECTION 2

BLUEPRINTS LUMIROD 110C

PLEASE NOTE THAT REGARDLESS OF NUMBER OF RODS USED, OR TYPE OF INSTALLATION FOR A SPECIFIC PROJECT, ALL OPTIONS IN THIS MANUAL NEED TO FOLLOW CORRECT INSTALLATION INSTRUCTIONS





INSTALLATION BLUEPRINT

WALL WIRING OPTION

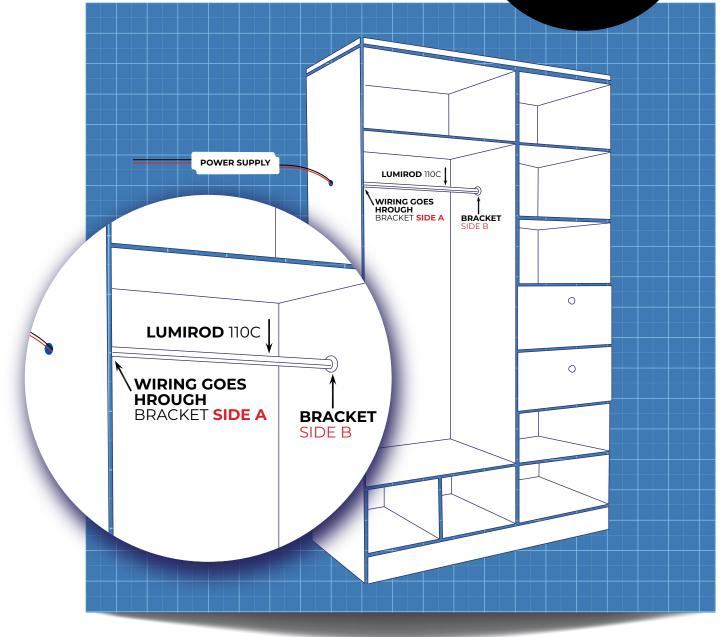
CORRECT WIRING

On this installation option, **THE WIRING** goes through a wall, or closet wall, so none of the wiring is on view. Follow the **WIRING DIAGRAM** on **SECTION 4**, for how

install Optional Accesories.



Make sure that the wired part of the **LUMIROD ROD**, is installed with the **SIDE A** of **ENDING CAP** and **BRACKET.**



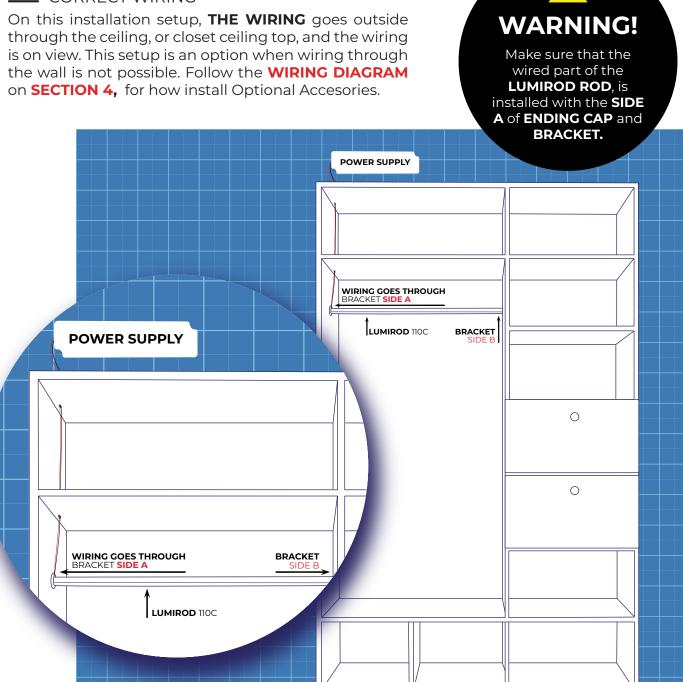
LUMIROD 110C



INSTALLATION BLUEPRINT

OUTSIDE/CEILING WIRING OPTION

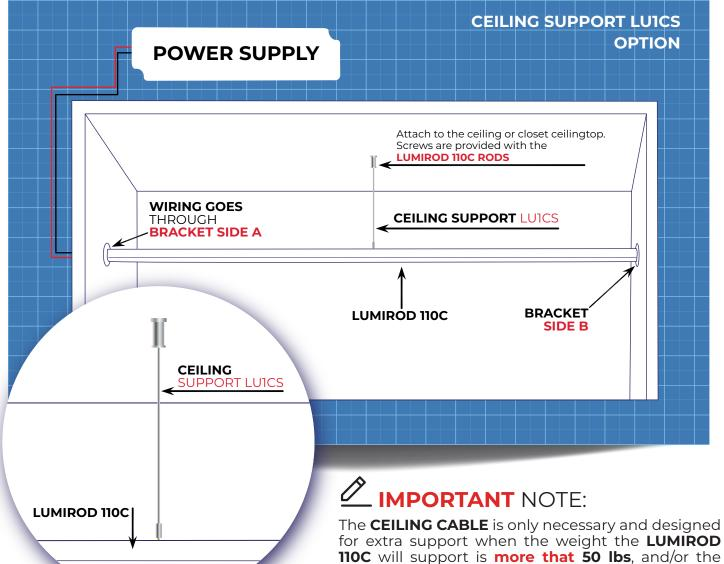
CORRECT WIRING

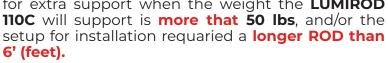


CEILING SUPPORT



INSTALLATION BLUEPRINT











SECTION 3

ELECTRICAL WIRING

Regardless of type of installation, electrical wiring will be the same on all rods. All the required electrical supplies needed for each specific project, will be provided along with **LUMIROD 110C LED CLOSET RODS**

WIRING INSTALLATION DIAGRAM

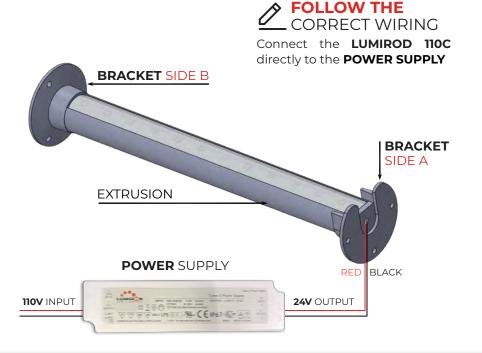


WIREWORK FOR SINGLE LUMIROND 110C ROD

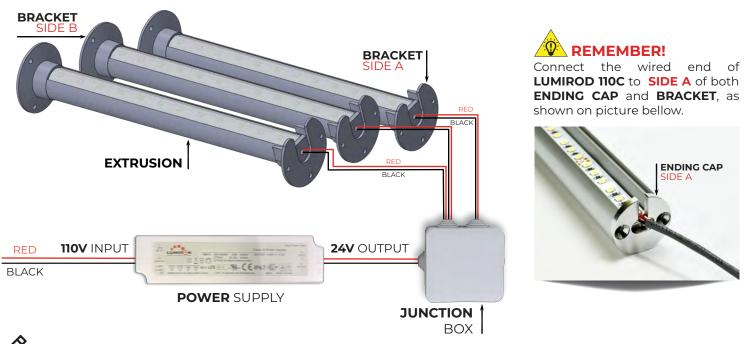
WARNING!

Do not connect the wired end of **LUMIROD 110C** to **SIDE B** of **ENDING CAP** or **BRACKET.** Wired end must be connected to **SIDE A** of both **ENDING CAP** and **BRACKET**, as shown on picture bellow.





WIREWORK FOR MULTIPLE LUMIROND 110C ROD



IMPORTANT NOTE:

It is recommended that in case of a multiple installation, the **LUMIRODS 110C** are connected through a **JUNCTION BOX** to the **POWER SUPPLY**



BRACKET SIDE B

POWER SUPPLY

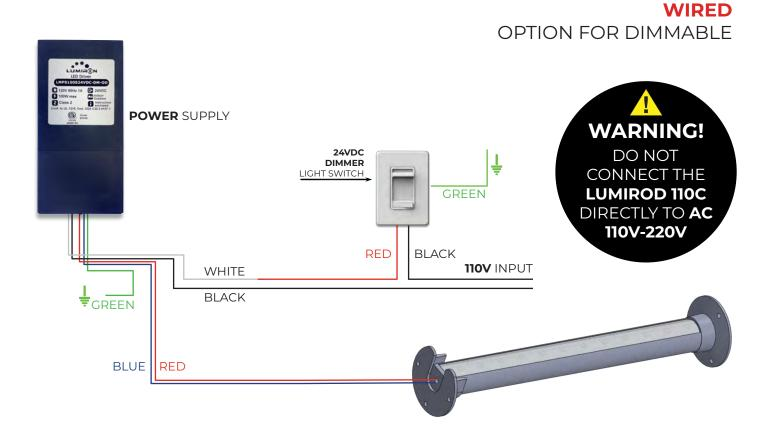
ON/OFF ONLY

OPTION FOR NON-DIMMABLE

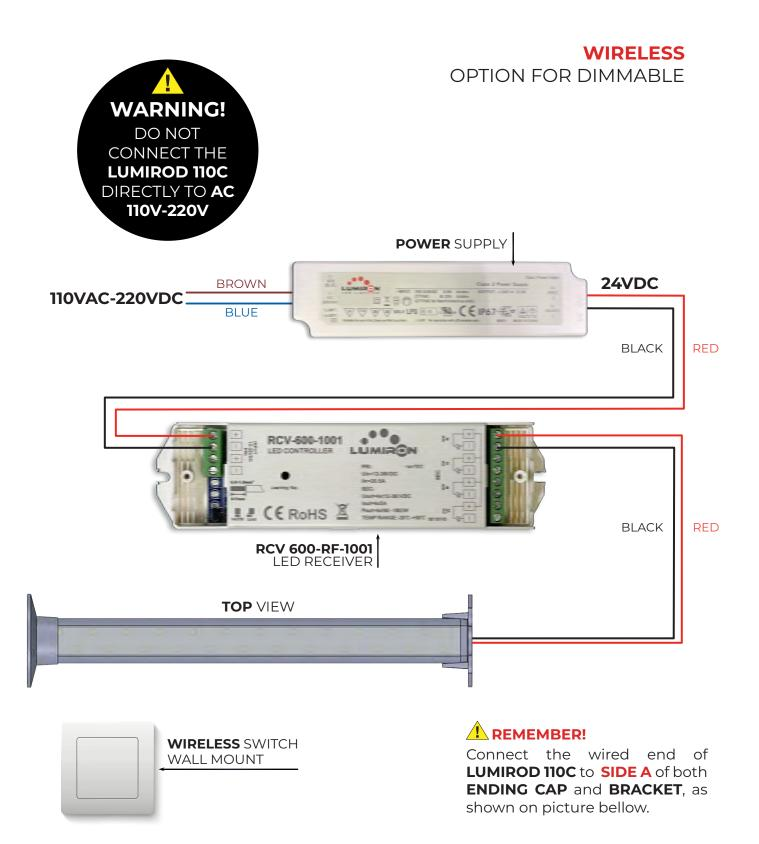
IMPORTANT NOTE: The NON DIMMABLE Option will only have a ON/OFF light Switch, MOTION SENSOR TRX and MAGNET SWITCH

 ON/OFF
 AC INPUT

 BROWN
 BLUE










MAGNET CONNECTOR ASSEMBLY

CORRECT WIRING

The **MAGNET** CONNECTOR allows to turn **ON/OFF** the **LUMIRON 110C** on contact with a door on any closet setup or design

SCAN QR CODE TO GO DIRECTLY TO THIS ACCESSORY ONLINE PAGE



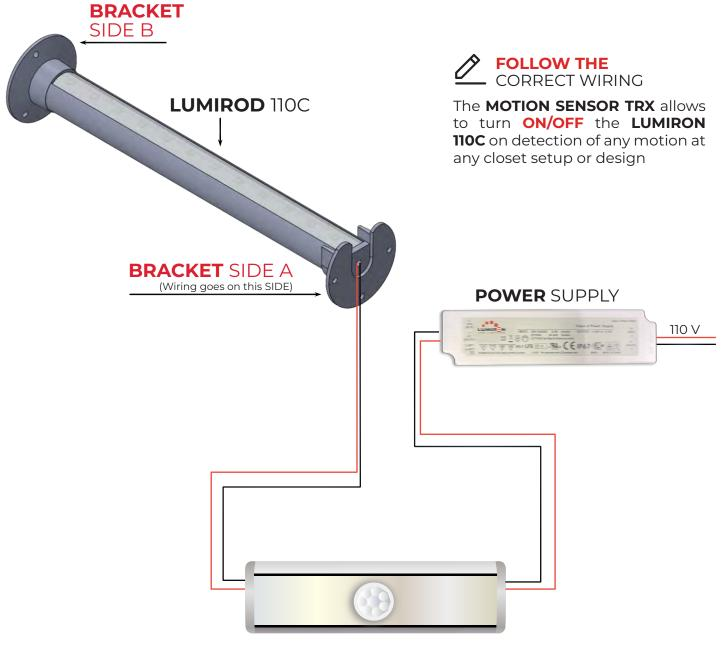






SCAN QR CODE TO GO DIRECTLY TO THIS ACCESSORY ONLINE PAGE





MOTION SENSOR TRX



SECTION 4

COMPLETE INSTALLATION SAMPLES

Final result will vary depending on number of RODS used and specific project. Pictures shown here are just examples of final results.

LUMIRON™ will deliver custom made LUMIROD 110C LED RODS for each specific project.



SAMPLE 1

LUMIROD 110C FOR A LUXURY FINISH

Created by **LUMIRON™**, The **New LUMIROD 110C**, gives that special finish to any closet setup, with a practical light from the ROD it self, that can be customized to any need.

WE LISTEN TO THE NEEDS OF OUR CONSUMERS

Our goal is to achieve excellent performance, energy savings and yet offer the most advanced technology and the highest level of lighting quality control and design



SAMPLE 2



ASK FOR THE RGB OPTION!



IMAGINE THE POSSIBILITIES

TALK TO US

INFINITE OPTIONS ARE POSSIBLE WITH THE **NEW LUMIROD 110C** ASK US ABOUT HOW TO CREATE SOMETHING SPECIAL FOR YOUR PROJECT



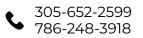


IMAGINE THE POSSIBILITIES

THANK YOU



sales@lumiron.com



• 20725 NE 16 Ave. Suite A-33 Miami, FL 33179

